ScleroScreen – A global field inoculation methodology to assess Sclerotinia stem rot resistance in Oilseed Rape (Brassica napus)

GEORGE Pierre, MAS Justine, GIRARDI Delphine, RIBIERE Nicolas, GREZES-BESSET Bruno, FAURE Sébastien Innolea SAS, 6 Chemin de Panedautes, 31700 Mondonville, France

Introduction

> Important impact of Sclerotinia on Oilseed Rape

Although infrequent this disease has a strong impact with up to 1.5t/ha yield loss (Koch et al 2007, Penaud et al 2009) which leads to the systematic use of fungicide treatment.

Need for resistant varieties

Resistant varieties would represent an alternative to fungicide treatments which are often badly timed, costly for growers and for the environment. The efficiency of fungicides decreases regularly due to the appearance of resistance.

> Lack of field evaluation methodologies for registration

Different mechanisms are involved in the interaction between Sclerotinia and oilseed rape, making the choice of an evaluation methodology very complex. Moreover, disease development is highly dependent on environmental conditions (temperature, humidity...). Managing these constraints is critical for successful contamination and thus variety evaluation.

> Here we report of ScleroScreen, a method to evaluate varieties in the field for resistance to Sclerotinia

Materials and methods





500g calibrated sunflower seeds


Cleaning

Autoclaving

Inoculation


with fungus


Growth Drying



-> ready to spread

between E and G1 stages







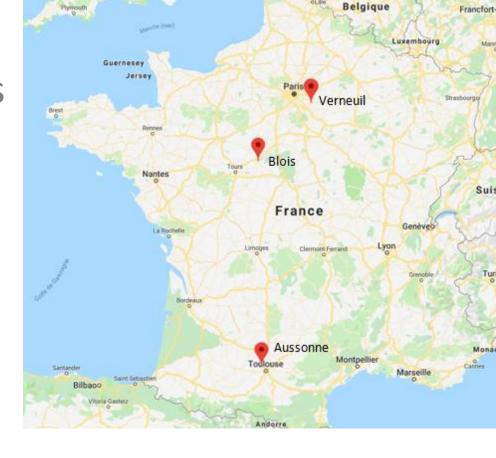


Field trials

Network:

- 3 locations, with 20 contrasted genotypes organized with 3 repetitions / condition.
- 2 conditions: No inoculation (NI); Inoculated (I)

Performed in 2017-18 and 2018-19



Clear symptoms to score

Symptoms:

Observed as infection from the leaf going through to the stem (Fig. 1) at 2 scoring dates (Lec1 and Lec2).

Clear effect of conditions:

No natural infection in NI condition Progression of disease between Lec1 and Lec2 Variation between 0 and 100% of plants infected in I conditions, regardless of location and year (Fig. 2)

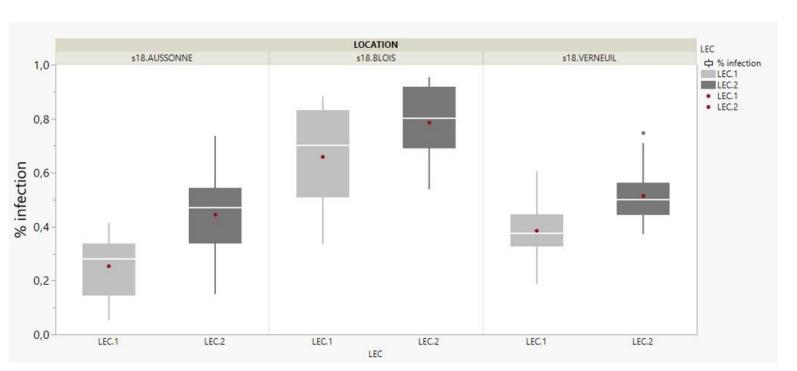




Figure 1: Typical symptom observed

Figure 2: Range of Lsmeans for % infected plants per location and scoring date in 2018.

Good representation of global resistance

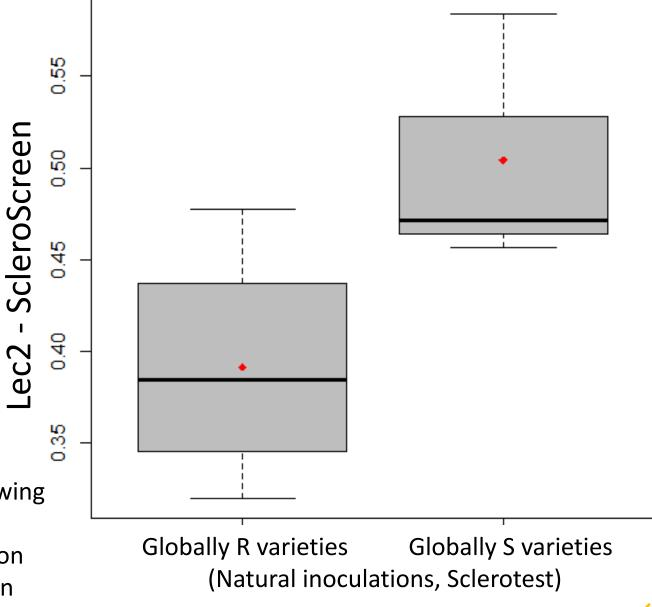
Reference data:

Within the 20 genotypes tested in our experiments, a subset had also been tested under natural inoculation conditions in the FSRSO « Sclerotest » project between 2011 and 2014, discriminating globally resistant varieties from globally susceptible ones.

Results:

trials considered, discrimination was consistent, either for individual trials or in a multi-local approach (Fig. 3).

> Figure 3: Consistency between classification following natural inoculation and ScleroScreen. R and S classes are derived from natural inoculation and box-plot represent the % of damaged plants in Lec2 of I conditions based on a multi-year, multilocation model.



Conclusion

- ✓ ScleroScreen is a low tech method to produce inoculum and conduct field trials at large scale
- ScleroScreen generates reproducible results over locations and years, regardless of environmental conditions
- ScleroScreen has the ability to discriminate between varieties globally resistant or susceptible









